

Overview

With dozens of apps and features, it can be challenging to keep up with what's new and what's coming soon.

That's where the Microsoft 365 roadmap comes in.

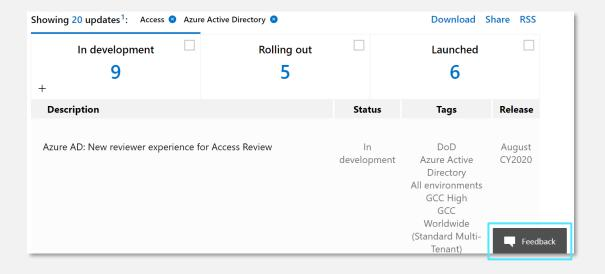
The roadmap is the central location for IT professionals, business decision makers, and anyone else who's interested, to see what's coming.

It was created to help you plan, communicate changes, and take full advantage of your Microsoft 365 subscription.

Provide feedback

Feedback button

To provide feedback about the site or existing roadmap items, use the feedback button:



If your feedback is for a specific feature, include the feature ID in your comment.

UserVoice

The best place to suggest a new product feature is <u>UserVoice</u>. It allows you to track responses and see if others vote for your suggestion.

Product support

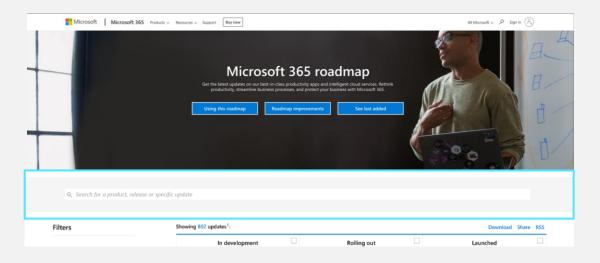
Please <u>contact Microsoft support</u> if you are having technical issues with any Microsoft product.

Search

Find features by typing in a product, keyword, or feature ID into the search bar.

Search tips:

- The best way to find a specific feature is to search by its ID
- Tags can be used in search and are also filter options
- Keywords, such as "PowerShell", that might be found in the description can be used in search



SharePoint: Enable modern communication site experience on classic sites

Using PowerShell, admins can now enable the modern communication site experience on any classic team site, including the root site.

More info

Feature ID: 65224

Added to Roadmap: 3/1/2019

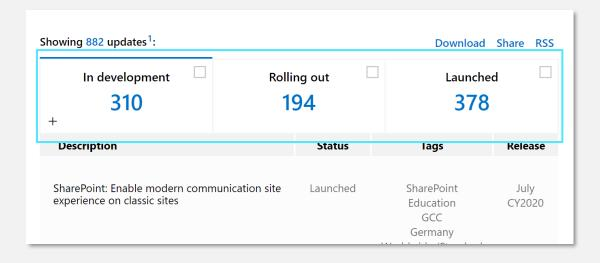
Last Modified: 7/2/2020

Tags: General Availability, Targeted Release (Entire Organization), All environments, GCC High, DoD, Germany, GCC, Worldwide (Standard Multi-Tenant), SharePoint, Education

Status

Each feature is assigned a status, which is updated over the lifecycle of the feature.

The statuses of "In development," "Rolling out," and "Launched" can be selected above the features.



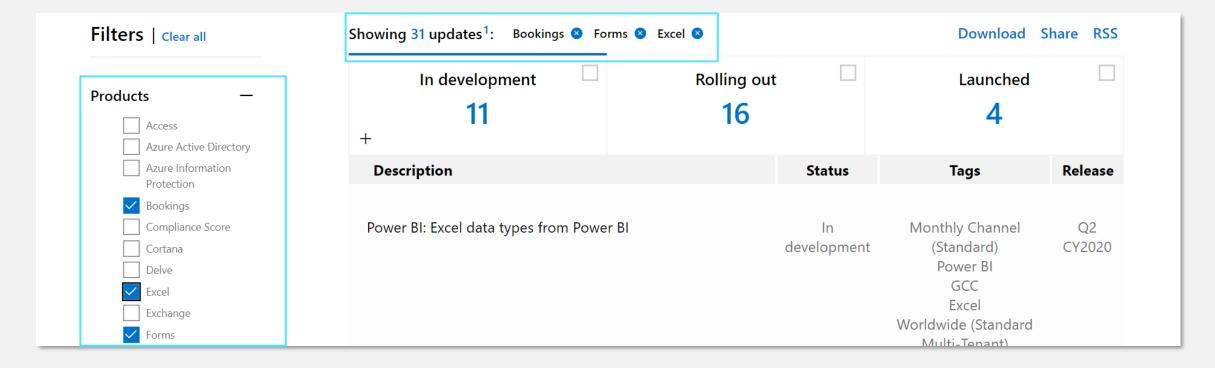
Here's how we define each of these statuses:

Status	Description
In development	The feature is currently in development and testing, and is not available to customers
Rolling out	The feature is beginning to roll out to the <i>first</i> applicable customers and is not yet available to <i>all</i> applicable customers
Launched	The feature is available to all applicable customers

Product(s)

A list of products within Microsoft 365 is provided in alphabetical order.

If multiple products are selected, results will show any features tagged with product 1 OR product 2 and so on.



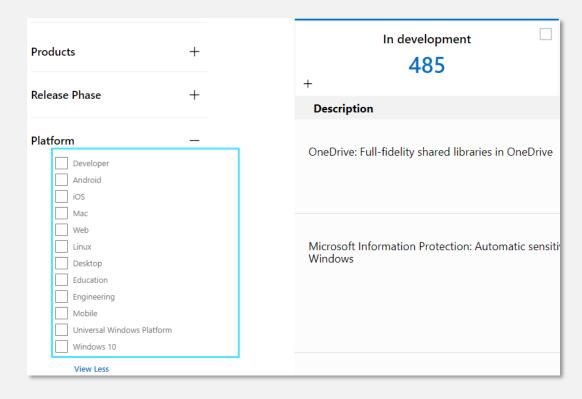
Release phase

See resources below for more information about release options.

- Overview of update channels for Microsoft 365 Apps
- Set up the Standard or Targeted release options
- Microsoft Edge Insider Channels

Platform

Certain features will be tagged with one or more of the following platforms.



Cloud instance(s)

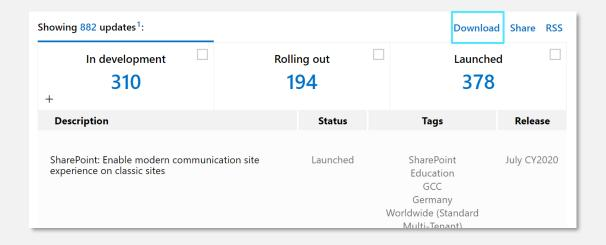
Use the cloud instances filter to select your specific environment.

Cloud instance	Description
GCC, GCC High, DoD	Government specific dedicated cloud instances that meet different compliance levels (more info: GCC, GCC High and DoD)
Germany	Dedicated cloud instance for German customers
Worldwide (Standard Multi-Tenant)	This is the standard cloud, not restricted to a certain country or to government

Download

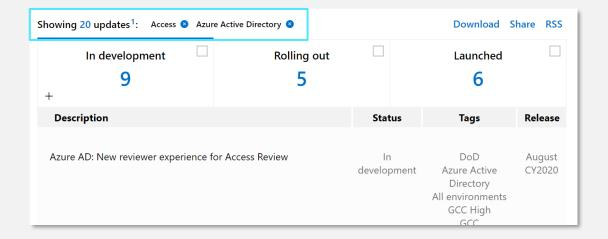
All features

A .csv version of the roadmap is available through the download link in the upper right.



A filtered view

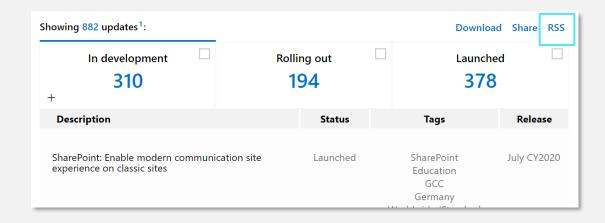
When you apply filters, your download will include only those items.



RSS feed

For entire page

Subscribe to updates for all features on the site, straight to your Outlook or RSS reader.

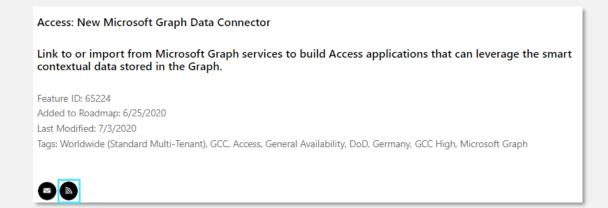


Follow the directions from your RSS reader to optimize your experience.

More info: What are RSS feeds? | Subscribe to an RSS feed

For a single feature

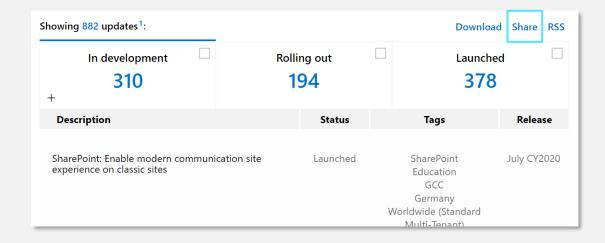
Click the RSS icon on an individual feature to follow only the updates of that feature.



Share a link

To the entire page

Click the share button to copy the link.

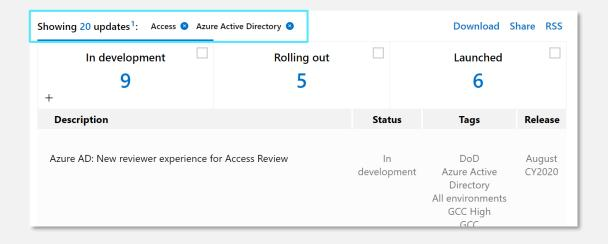


The link will look something like this:

https://www.microsoft.com/en-us/microsoft-365/roadmap?filters=

To a filtered view

Apply filters first, then click share.



The link will look something like this:

https://www.microsoft.com/en-us/microsoft-365/roadmap?filters=Access%2CAzure%20Activ e%20Directory

Email a link

To a single feature

The envelope icon within a specific feature listing will open the mail app with a link to the feature in the body of the mail.

