

## Microsoft trainable classifiers

With Microsoft Purview trainable classifiers, you can automate your data discovery, classification, and governance at scale.





### **01 /** Introduction

### 02/

Use trainable classifiers to protect data

- » The benefits of trainable classifiers
- » Al classifiers for different business functions

### **03 /** Explore Microsoft Purview

- » Know your data
- » Information Protection sensitivity auto-labeling
- » Data Loss Prevention
- » Data Lifecycle Management

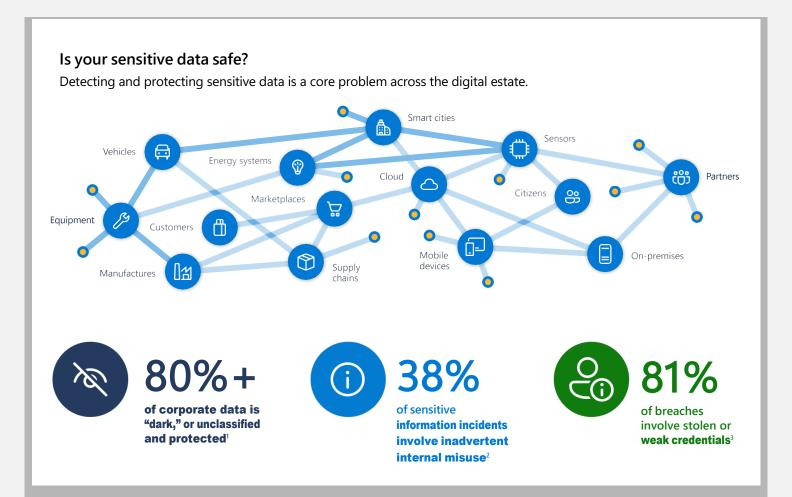
**04 /** Summary

**05/** Learn more

## Introduction

Today, organizations across various industries are generating massive amounts of data, and the volume grows exponentially each year. With the adoption of a cloud and remote work model, data is no longer locked behind your corporate network's perimeters and is instead spread across many nodes.

Recent statistics tell us that 80 percent of business data is dark<sup>1</sup>, which means it's unclassified and unprotected, while another study shows that 38 percent of sensitive information incidents involve inadvertent internal misuse<sup>2</sup> (Figure 1). Because of this, detecting and protecting sensitive data is at the core of our focus.



#### Figure 1: Data across the digital estate

- <sup>1</sup> Andrew Trice, "<u>The Future of Cognitive Computing</u>," The IBM Cloud Blog, November 23, 2015.
- <sup>2</sup> Jeff Pollard, "<u>Security Budgets 2019: The Year Of Services Arrives</u>," Forrester Research, December 17, 2018.
- <sup>3</sup> Clare Ward and Nilesh Pritam, "<u>Cyberespionage and ransomware attacks are on the increase warns the Verizon 2017 Data Breach Investigations Report</u>," Verizon News Center, April 27, 2017.

You need a comprehensive governance plan that can help you decide what business data to protect, retain, or delete, but first you must effectively identify the data. Data classification is the process of organizing data into categories so that it can be protected and handled correctly, acting as the starting point for an information protection discipline.

But no matter how large your workforce, manual and rule-based approaches to data classification cannot work effectively on their own. A better approach is to automate data classification with machine learning technology that can train a model to predict the class of new, unseen data, giving you more efficient data protection and minimizing false positives more efficiently as compared to manual approaches.

#### What is machine learning?

Machine learning (ML) is the process of applying mathematical concepts to data to help a computer learn. ML uses algorithms to identify patterns within data and attempts to learn these patterns to create a model. Once an ML model has been trained to find these patterns, it can be used to make predictions on unseen data. The more data the model is exposed to during the training process, the better the model will be able to perform, just as humans improve with more practice.

Manual approaches to classification cannot scale to handle the massive data that organizations have across various business functions. Instead, you can automate your data classification with trainable classifiers in Microsoft Purview Information Protection, an artificial intelligence (AI)-based solution that identifies the type of content by analyzing the elements of the content itself. Advanced classification algorithms powered by state-of-the-art intelligence can quickly adapt to changes in regulatory and dynamic business contexts. (Figure 2)

## How can we solve this problem with intelligence?



#### Scale

Manual or rule-based approaches can't effectively work for large volumes of data



Automation

Al and machine learning models automate workflows and greatly improve productivity




Breadth and coverage

Intelligence can be quickly expanded for growing business contexts and needs

Figure 2: How AI can address business challenges in protecting sensitive data

## Use trainable classifiers to protect data



Information Protection simplifies this process with a unified set of capabilities for data classification, labeling, and protection. Our solution addresses information stored in Office apps as well as other popular productivity services where the information resides, such as Microsoft Teams, SharePoint Online, Exchange Online, and endpoint devices. Microsoft is focused on delivering built-in, intelligent, unified, and extensible solutions to protect sensitive data across your digital estate—in Microsoft 365 cloud services, on-premises, in thirdparty software as a service (SaaS) applications, and more.

Information Protection trainable classifiers are unique compared to other offerings in the market.

- Our out-of-the-box, trainable classifiers for sensitive business document discovery and classification have been trained using a wide sample of <u>real-life data to minimize</u> false positives.
- The ML-enabled trainable classifiers are purpose-built and can quickly and accurately discover and classify sensitive data at scale.
- You can also create customized trainable classifiers to meet your unique content labeling and categorization requirements.
- Document fingerprinting enables systems admins to create a fingerprint sensitive information type (SIT) of a specific document, which can be used later to detect if the same document or part of the same document is found elsewhere in the organization.

#### How are trainable classifiers uniquely designed for auto-classification?

Breadth and coverage across crucial business functions

Trained using a large, diverse number of real-world examples

Crawl and scan data across all workloads

Out of the box, ready to use, and built in

Fully integrated with other Microsoft compliance solutions policy authoring

Figure 3: Microsoft trainable classifiers are optimized for auto-classification.



Microsoft SaaS apps

Endpoint

# The benefits of trainable classifiers

Information Protection provides out-of-the-box, ready-to-use classifiers. This means that you can directly use these classifiers in any policy. In addition, you have the ability to build your own custom models to detect proprietary data. Information Protection trainable classifiers provide the foundation for automating capabilities to detect and classify data effectively. Once data is classified, you can start to govern your data by deciding what to protect, retain, or delete. Our trainable classifiers transform the way your data is classified and categorized.

#### Scalability

Through our trainable classifiers, you can use the power of machine learning to identify more data categories with increased performance and quickly classify massive volumes of data. All these classifiers have been trained across a large, diverse number of real-world samples and have used some of Microsoft's latest Al technology to build and improve these models.

#### Breadth and coverage

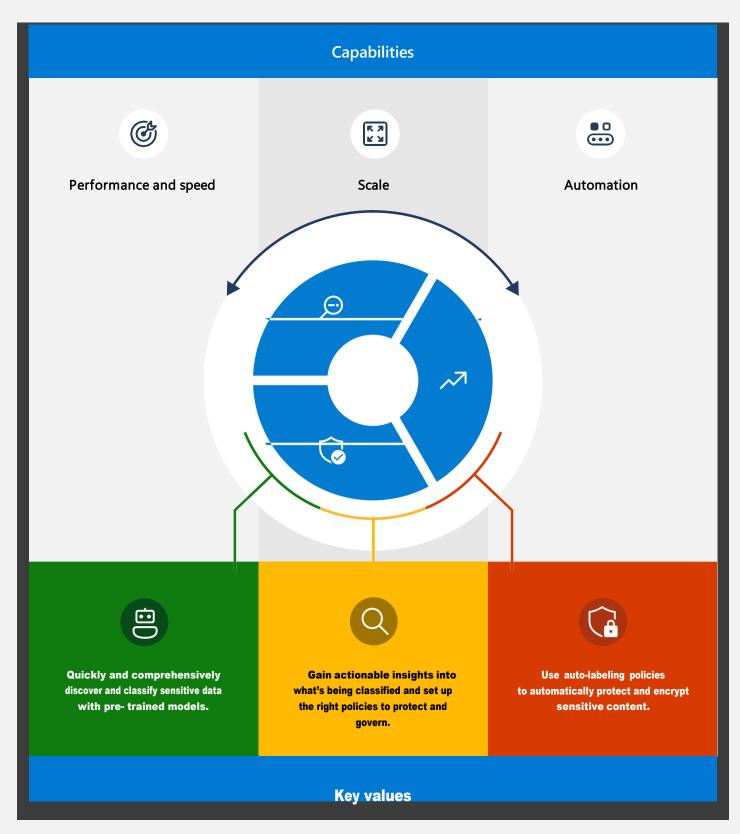
Significantly improve the speed, performance, and coverage of sensitive data identification at an enterprise scale. We provide coverage for broad common business categories required by global enterprise customers with our ready-to-use optimized classifiers.

#### **Automation**

Customers need a solution to work behind the scenes automatically and adapt to everchanging business needs and regulatory context. Our trainable classifiers can also be used for auto-labeling policies to automatically label and protect sensitive data in key business categories. They're also fully integrated with different Microsoft Purview compliance solutions, such as information protection, data loss prevention, and data lifecycle management, that can help your organization effectively respond to and protect against unauthorized access. (Figure 4)



#### Benefits of trainable classifiers



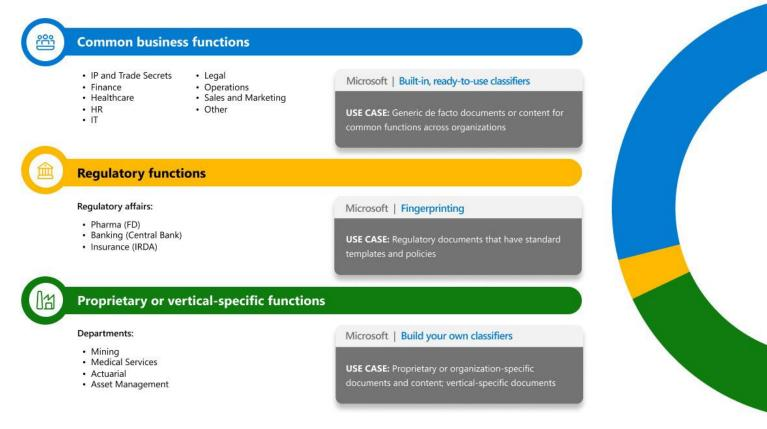
9

## Al classifiers for different business functions

A typical data map of an organization comprises data originating from multiple data sources. Albased applications are best suited for this data geography because they can adapt to meet dynamic requirements. For example, organizations should use pre-trained, ready-to-use classifiers to discover and protect generic documents and data for common business functions like legal, human resources, sales and marketing, research and development, and finance. For proprietary, organization-specific, or market vertical-specific documents, it's best to use custom classifiers that are trained using organizations' own document examples. For regulatory functions, such as the pharmaceutical, banking, and insurance industries that have standard regulatory templates and policies, fingerprinting is best suited to discovering and protecting these standard documents. (Figure 5)

#### Typical data map of organizations and Microsoft Purview AI solutions for each use case

Organizations have massive volumes of data across various functions and categories.



With Information Protection, organizations can use our advanced classifiers to automatically identify and label files and emails as sensitive in a scalable way.

## Out-of-the-box classifiers for nine different common business categories

Microsoft has created and pre-trained multiple classifiers that can help increase the coverage and performance of data classification while reducing false positives. Over 46 pre-trained, ready-to-use trainable classifiers can identify 100 types of sensitive content in English. Common and critical categories will soon be released in other global languages, allowing you to scan generic de facto documents with content from everyday organizational functions—including finance, IT, intellectual property and trade secrets, legal, healthcare, human resources, and operations. These classifiers are pre-trained using a diverse number of real-world samples to ensure they provide broad coverage of various types of business functions. You can use them to discover and automatically label files and documents, apply retention labels for data lifecycle management, establish conditions in data loss prevention policies, and monitor inappropriate content for communication compliance. These classifiers can also be used to discover and classify standard types of sensitive data found across the business functions shown in Figure 6.



## Explore Microsoft Purview

By efficiently categorizing and labeling content, Information Protection trainable classifiers enable organizations to protect sensitive data across multiple fronts. (Figure 7)

#### Use of trainable classifiers



Auto-apply sensitivity labels on content matching trainable classifiers.

Use trainable classifiers as a condition in DLP policies.

### Know your data

Information Protection provides out-of-thebox trainable classifiers for sensitive business document discovery and classification to help you better understand your data. Using <u>content explorer</u>, you gain visibility into the sensitive data that has been discovered and tagged by all our advanced classifiers. Content explorer gives you a current snapshot of the items that have a sensitivity or retention label and provides:

- Visibility into the amount and types of sensitive data and the ability to filter by label or sensitivity type for a detailed view of the locations in which sensitive data are stored.
- The ability to identify documents that are classified with sensitivity and retention labels.
- The ability to discover and view categories of sensitive data content that match these trainable classifiers and specific files containing sensitive data in SharePoint, OneDrive, Teams, and Exchange. (Figure 8)

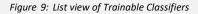
=						
⇔ Home	Data classification					
☑ Compliance Manager	Overview Trainable classifiers Sensitive info types Exact data matches Content explorer Activity explorer					
Ø Data classification						
🐉 Data connectors	Get snapshots of how sensitive info and labels are being used across your organization's locations. Learn more					
▲ Alerts	Top sensitive info types		Top sensitivity labels applied to content	Top retention labels applied to content		
└── Reports	Sensitive info types used n	nost in your content	testSIT 224	TestModelTax 4,190		
et Policies			TechOOb 23	TestModelBusin 325		
Q Permissions	New Zealand Ministry Of Health Number 📃 All Medical	Terms And Conditions 📕 All Full Names 3 more	LegalOOB 22	TestModelContr  128		
깜 Trials			Contract123	TestModelTech 106		
Solutions			IT789 7	TestHRModel 72		
日 Catalog	View all sensitive info types		View all applied sensitivity labels	View all applied retention labels		
App governance						
🖹 Audit	Daily labeling activity by users	Top activities detected	Locations where sensitivity labels are applied	Locations where retention labels are applied		
,○ Content search	4	31 activities				
Communication compliance		16 DLP rule matched		0		
Data loss prevention		14 Label applied				
💼 eDiscovery 🗸 🗸	2 •	1 Classification stamped				
🖻 Data lifecycle management 🗸 🗸	1 01/02 01/09 01/16 01/23		Exchange SharePoint Online	Exchange SharePoint Online OneDrive		
🔓 Information protection	View all activities	View all activities	View details	View details		

Figure 8: Data classification overview page

## Sensitivity auto-labeling

Information Protection can use trainable classifiers in server-side <u>auto-labeling</u> policies for SharePoint, OneDrive, and Exchange. You can now take advantage of this capability to more quickly and comprehensively discover, label, and protect massive volumes of sensitive data across your digital estate with pre-trained models optimized for performance and scalability. Figure 9 shows how to add trainable classifiers in autolabeling for files and emails.

≡										
ŵ	Home	Data	classificati	ion						
₽	Compliance Manager	Overviev	v Trainable clas	sifiers Sensitiv	e info types Exa	ct data matches	Content explor	er Activity ex	plorer	
Ø	Data classification				)					
뫋	Data connectors	Use built-in or custom classifiers to identify specific categories of content based on existing items in your organization. Once created, classifiers can be used in several compliance solutions to detect related content and classify it, protect it, retain it, and more. Learn more								
Δ	Alerts	⊘ We'	re done generating analyt	ics that will allow you to	o create and test trainable	e classifiers.				$\times$
Ł	Reports	+ Crea	te trainable classifier	🕐 Refresh					128 items 🛛 🗮 Grou	√ qu
	Policies	Filters:	Language: Any $\vee$	Type: Any $ \smallsetminus $	Name: Any $ \smallsetminus $	Status: Any $ \smallsetminus $	₩ Filters			
Q	Permissions									
ð	Trials	~	/ Name	Acc	uracy Status		Туре	Language	Created by	Last mod
Sol	utions		✓ Published (109)							Ø
₽	Catalog		Actuary reports	C -	Ready	to use	Built-In	English	Microsoft	e
₽	App governance		Agreements	C -	Ready	to use	Built-In	English	Microsoft	Ţ
	Audit		Asset Management	C -	Ready	to use	Built-In	English	Microsoft	1/1/0001



## **Data loss prevention**

To help protect sensitive data and reduce the risk of data loss, organizations can use Microsoft Purview Data Loss Prevention (DLP) to prevent unauthorized data sharing and data exfiltration. Our DLP solution now supports all advanced classifiers, including trainable classifiers, on various DLP workloads such as SharePoint, OneDrive, Teams, Exchange, and endpoint devices. Visit our Learn about data loss prevention webpage to check our detailed list of applications and services, workloads, platforms and endpoints, on-premises file shares, and non-Microsoft applications that are supported by our DLP solution. With our DLP tools, you can:

- Efficiently monitor the activities users take on sensitive items at rest, sensitive items in transit, or sensitive items in use and take protective actions.
- Enable system administrators to create DLP rules specific to a category, such as Health, and designate specific actions when a DLP rule matches specific content or files, like sending incident reports and alerts to system administrators. (Figure 10)

Data loss prevention $>$ Create policy					
Choose the information to protect	Customize advanced DLP ru	ules			
Name your policy	The rules here are made up of conditions and actions that define the protection requirements for this policy. You can edit existing rules or create new ones.				
<ul> <li>Locations to apply the policy</li> </ul>	+ Create rule				
Policy settings				1 item	
Advanced DLP rules	Name	Status			
Test or turn on the policy	<ul> <li>Source code demo rule</li> <li>Conditions</li> <li>Content contains any of these sensitive info types: Source code</li> </ul>	On	0	۱ ۱	
C Review your settings	Actions Notify users with email and policy tips Send incident reports to Administrator Send alerts to Administrator				
	Back Next			Cancel	

Figure 10: Creating a DLP policy and rule with Trainable Classifiers

# Data lifecycle management

Microsoft Purview Data Lifecycle Management (DLM) helps you govern your data and manage the retention and deletion of business content to meet your legal, business, privacy, and regulatory content obligations. Retaining high-risk or high-value content can help in preventing data from malicious deletion or ransomware and reduces the risk of data breaches.

Data Lifecycle Management provides tools and capabilities to help you retain the content you need and delete the content you don't. A key differentiator of our capabilities is that they all happen in one place, reducing information silos and the need for multiple copies.

Our DLM solution allows you to create retention policies, as shown in Figure 11, and supports SharePoint, OneDrive, Teams, and Exchange workloads. Visit our <u>Microsoft Purview Data</u> <u>Lifecycle Management</u> webpage to get more information on our DLM solution.

Create retention label		
Name		
<ul> <li>File plan descriptors</li> </ul>	Your retention label is created	
Label Settings	Creating the label is just the first step in classifying and governing content. To make this label available to users in your organization, publish it in select locations or auto-apply it to specific content. Next steps	
Period	Publish this label to Microsoft 365 locations You'll create a label policy to make this label available in locations like Exchange and OneDrive. When published, users can manually apply it to their content or set it as the default label for content containers (such as SharePoint document libraries or email folders).	
Finish	Auto-apply this label to a specific type of content You'll create an auto-labeling policy to apply the label to content matching certain conditions, such as content containing specific sensitive info.	
	O Do Nothing You can publish or auto-apply it to content later.	0
		0
		Ģ
	Done	

Figure 11: Creating a retention policy

February 2023 Summary

## Summary

Traditional classification techniques such as regular expressions, manual, or rule-based approaches can't easily handle massive volumes of data. These types of approaches are only appropriate for specific use cases in which a small number of highlysensitive documents are labeled for access by specific groups or individuals.

Using machine learning-powered trainable classifiers enables organizations to quickly and comprehensively discover, label, and protect massive volumes of sensitive data across their digital estate with pre-trained models optimized for performance and scalability. Information Protection delivers a unified set of capabilities for data classification, labeling, and protection, not only in Office apps, but also in other popular productivity services where information resides, like SharePoint Online, Exchange Online, and Microsoft Teams, and endpoint devices.

We invite you to learn more about this gamechanging new technology and how your organization can benefit from it.

## Learn more

Microsoft Purview websites Information protection Data loss prevention Data lifecycle management

Microsoft Purview blogs Information protection Data loss prevention Data lifecycle management

Technical documentation Information protection Data loss prevention Data lifecycle management Trainable classifiers